

Every lift is unique

# FLOOR LEVEL LIFTER

# THE STRONG AND CLEAN SOLUTION

### **TECHNICAL SPECIFICATIONS**

NOTE: EVERYTHING CAN BE ADJUSTED FOR YOUR NEEDS

- > LIFT CAPACITY: 2200 LBS.
- > TRAVEL 35"
- > CLOSED HEIGHT: 8"
- > INSIDE LENGHT: 48"
- > INSIDE WIDTH: 42"
- > OUTSIDE LENGHT: 64"
- > OUTSIDE WIDTH: 65"
- POWER SUPPLY: 3x400 V/50 Hz+PE or 1x110 V/60 Hz+N+PE
- > CE AND UL CERTIFIED
- > STAINLESS STEEL AISI 304 AND 316
- Runs 10 lifts per hour 8 hours a day (Full travel)
   Please inquire for intensive use
- > 2 SAFETY LOCKS FOR MAINTENANCE
- > SAFETY TRIP BAR IN STAINLESS STEEL



The ergonomic stainless steel Floor Level Lift (FLL) is the perfect solution for limited floor space, heavy lifting and height variations in high sanitation environments.

The build-in ramp makes it highly innovative and makes the lift fit into the smallest of places with great access none the less. It will increase productivity and profits and prevent work related injuries caused by bending and lifting.

The combination of stainless steel and the FLL standard features makes this lifting table extremely sanitary and thus perfect for the food and pharmaceutical industries and corrosive environments. The FLL is ideal for general materials handling, pallet loading and unloading and packing lines. More information at www.translyft.com



The stainless steel solution makes it perfect for rugged conditions and use of aggressive cleaning products like in the food industry.



It is easy getting pallets on the floor with the built-in ramp.




When stacking pallets the FLL helps to ensure that you are always working in the best ergonomic height.




TYPE / CAPACITY LBS	TRAVEL IN.	CLOSED HEIGHT IN.	TOTAL RAISED HEIGHT IN.	INSIDE LENGHT IN.	INSIDE WIDTH IN.	OUTSIDE LENGTH IN.	OUTSIDE WIDTH IN.	LIFTING TIME SEC.	WEIGHT LBS
FLL 2200	35"	8″	43"	48"	42"	64"	65"	26	900

The FLL has separate power unit

## STANDARD FEATURES



The built-in ramp allows you to drive the pallets directly onto the lifting table.



The bearings are approved by the FDA.



The safety trip bar removes the risk of jamming.



The drain holes makes the lifting table easier to clean.



The reinforcements under the table strenghens the table.

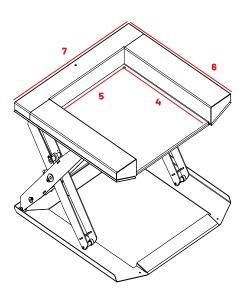
#### Capacity

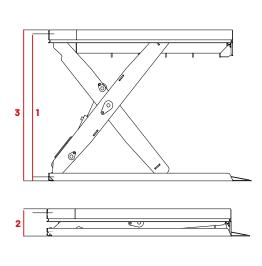
#### Travel (1)

Inside lenght (4) Inside width (5) Outside lenght (6) Outside width (7) Lift time Motor Weight

Highest load capability (when loaded correctly) Travel from closed height to top position Closed height (2) Height at lowest position
Total raised height (3) Height at top position Inner platform lenght Inner platform width Outer platform lenght Outer platform width Time in sec. to top position Size of motor

Weight of table





Have any questions about dimensions or features? Please call us at +45 9886 4900 or find more information at www.translyft.com

